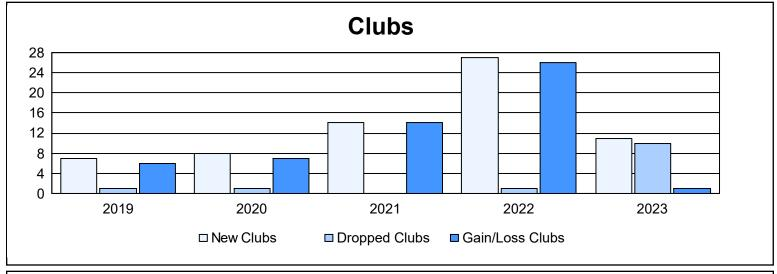
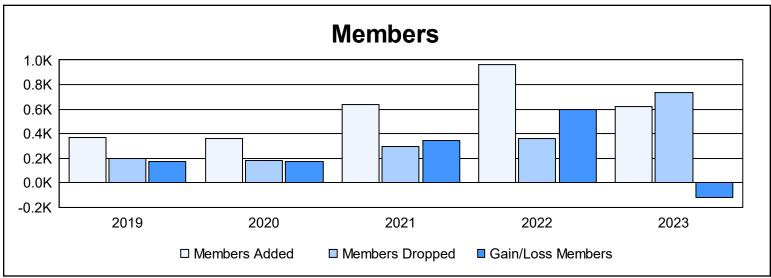
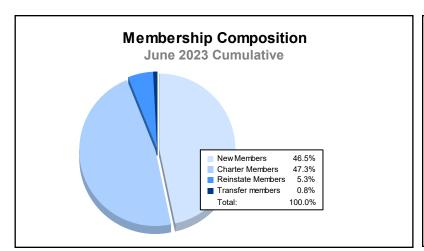
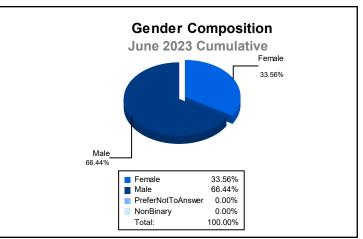
District 403 A2 As of June 2023 Cumulative

Year	New Clubs	Dropped Clubs	Gain/ Loss Clubs	New Members	Charter Members	Reinstate Members	Transfer Members	Total Member Added	Total Members Dropped	Gain/ Loss Members
2018-2019	7	1	6	185	168	14	2	369	199	170
2019-2020	8	1	7	135	204	16	4	359	185	174
2020-2021	14	0	14	233	376	29	3	641	296	345
2021-2022	27	1	26	328	628	3	0	959	361	598
2022-2023	11	10	1	288	293	33	5	619	739	-120
Average	13	3	11	234	334	19	3	589	356	233









MBR0065 Page 2 of 2 8/7/2023 3:45:50PM